

Protecting and improving the nation's health

Heatwaves, COVID-19 and summer 2020

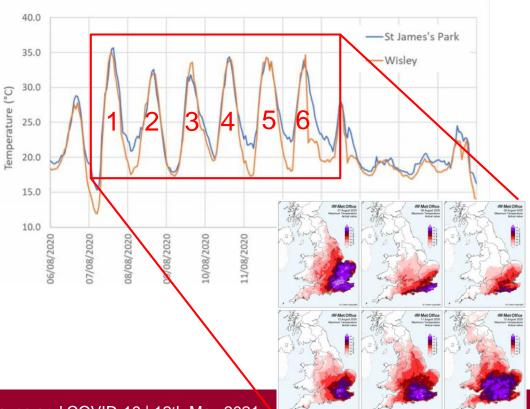
Dr Owen Landeg Scientific and Technical Lead Extreme Events and Health Protection

Outline

- Reflections on summer 2020
- The health impacts of hot weather, including summer 2020
- Heatwave Plan for England updates for 2021
- Heat-Health Alerts Service and new Extreme Heat National Severe Weather Warning Service (NSWWS)

Reflections on summer 2020

- Mixed weather overall, and only slightly warmer than average
- Three heat episodes
 - Late June
 - Late July (37.8C on 31 Jul)
 - 5-15 Aug , including.....
 - 6 days of 34C+ (7-12 Aug)
 -and 'tropical nights' 20C+



Health impacts of hot weather

Heat syncope – dizziness and fainting, due to dehydration, vasodilation, cardiovascular disease and certain medications

Excessive sweating can deplete fluid and salts

When blood temperature rises, the body stimulates sweat glands, dilates blood vessels and increases the heart rate

Heat cramps – caused by dehydration and loss of electrolytes, often following exercise

Increased blood flow to the skin cools the body by radiating heat, leading to heat rash (small, red itchy papules)

Heat oedema – mainly in the ankles, due to vasodilation and retention of fluid

Health effects of heat

The main causes of illness and death during a heatwave are respiratory and cardiovascular diseases. Additionally, there are specific heat-related illnesses including:

Heat Exhaustion

- Nausea or irritability
- Dizziness
- Muscle Cramps or weakness
- Feeling faint
- Headache
- Fatigue
- Heavy sweating
- High body temperature

Heatstroke

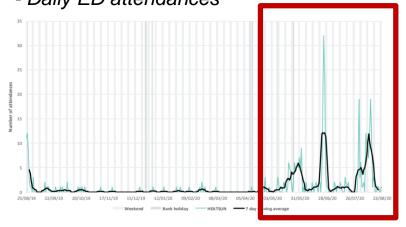
- Hot, dry skin or profuse sweating
- Confusion
- Loss of consciousness
- Seizures
- Very high body temperature

4 IANPHI COVID-19 webinar series | Heatwaves and COVID-19 | 12th May 2021

R

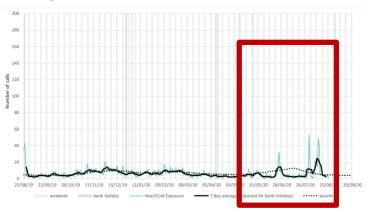
Heat-health impacts, 2020: morbidity

Emergency Department (ED) Syndromic Surveillance System – *heat stroke/exhaustion* - *Daily ED attendances*



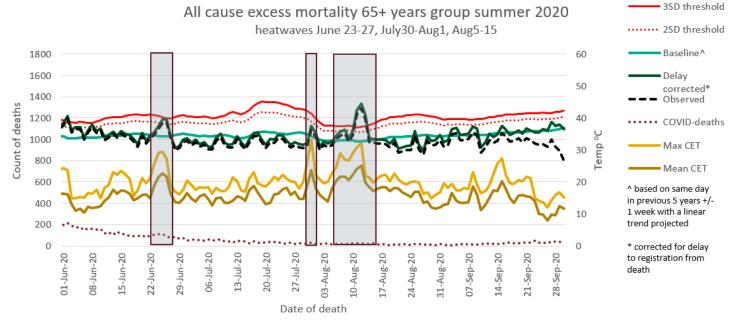
PHE National Ambulance Syndromic Surveillance System – *heat/cold impact*

- Daily ambulance call out



Heat-health impacts were observed across PHE Syndromic Surveillance Systems during episodes of hot weather but should be interpreted with caution due to the wider impact of the COVID-19 pandemic on the surveillance systems **source**: <u>https://www.gov.uk/government/publications/syndromic-surveillance-weekly-summaries-for-2020</u>

Heat-health impacts, 2020: mortality



The time series illustrates the very rapid increase in deaths once temperatures start to rise; therefore, the window of opportunity for preventative action is short. During each episode of heat in summer 2020, a corresponding peak can be observed in all cause mortality among the 65+ years group Source: <u>Heatwave mortality monitoring report: 2020</u>

Heat-health impacts, 2020: All-cause excess mortality by age

Heatwave Period	June23-27	Jul30-Aug1	Aug5-15	Total
All	576 (384-768)	246 (103-389)	1734 (1401-2066)	2556 (2139-2926)
0 to 24	-2 (-21-16)	6 (-9-21)	16 (-17-49)	19 (-24-55)
25 to 44	6 (-24-37)	-15 (-37-7)	12 (-42-67)	4 (-63-64)
45 to 64	27 (-41-96)	42 (-10-94)	219 (100-338)	288 (128-411)
65 to 74	161 (78-243)	18 (-40-76)	225 (88-361)	403 (228-554)
75 to 84	172 (69-274)	17 (-59-92)	479 (300-659)	668 (464-886)
85+	213 (96-329)	178 (89-267)	782 (578-986)	1173 (938-1421)
0 to 64	31 (-46-109)	33 (-26-92)	247 (113-382)	311 (126-446)
65+	545 (369-721)	213 (82-343)	1486 (1183-1790)	2244 (1887-2606)

2020 excess mortality – location and cause

- Significant excess mortality was observed in deaths at home and in care homes during all three heat episodes for 65+ years group. Significant excess mortality was also observed in hospitals during the first and third heatwave episodes for the 65+ years group
- Deaths at home and in hospitals increased significantly in the <65 years group during episode 3 when compared to non-heatwave days in 2020
- An impact of the COVID-19 pandemic has been a general shifting of patterns of where deaths have occurred; more deaths occurring at home when compared to previous years
- Underlying cause of death categories of circulatory deaths, respiratory deaths and Alzheimer's and Dementia deaths all observed significant excess mortality across all three heat period in the 65+ years group

Heatwave Plan for England – associated materials Ref: PHE publications gateway number: GW-1289

- 'Beat the Heat' guidance
- Hot weather and COVID-19 slideset
- Social media assets
- Communications toolkit
- Stakeholder webinar



Beat the Heat: coping with heat and COVID-19 (poster)

PDF, 205KB, 1 page

This file may not be suitable for users of assistive technology.

Request an accessible format.



Beat the Heat: coping with heat and COVID-19 (leaflet)

Ref: PHE publications gateway number: GW-1289 PDF, 382KB, 15 pages

This file may not be suitable for users of assistive technology.

Request an accessible format.



Beat the Heat: keep residents safe and well during COVID 19 (poster and checklist)

Ref: PHE publications gateway number: GW-1289 PDF, 250KB, 2 pages

This file may not be suitable for users of assistive technology.

Request an accessible format.

Heat-Health Alerts

Figure 2.1: Heatwave Alert levels


Level 0	Long-term planning All year
Level 1	Heatwave and Summer preparedness programme 1 June – 15 September
Level 2	Heatwave is forecast – Alert and readiness 60% risk of heatwave in the next 2–3 days
Level 3	Heatwave Action Temperature reached in one or more Met Office National Severe Weather Warning Service regions
Level 4	Major incident – Emergency response Central Government will declare a Level 4 alert in the event of severe or prolonged heatwave affecting sectors other than health

LOCAL Threshold temperatures

Threshold maximum day and night temperatures defined by the Met Office National Severe Weather Warning Service (NSWWS) region are set out below.

NSWWS Region	Day	Night
London	32	18
South East	31	16
South West	30	15
Eastern	30	15
West Midlands	30	15
East Midlands	30	15
North West	30	15
Yorkshire and Humber	29	15
North East	28	15

National Severe Weather Warning Service (NSWWS)



Further details

Met Office

High temperatures this week will reach 39 C across many parts of southern and eastern England, and 37 C across the midlands and south Wales, with minimum temperatures not falling below 20 C at night.

	× 1
poor	
Bell	
~	
	Impact

National Severe Weather Warning Service

- New Met Office Extreme Heat Warning launching in June
- Designed for extreme heat episodes, such as last August.
- Focus on impacts to the general population
- AMBER and RED warnings only
- Closely coordinated with PHE Heat-Health Alerts in England

Key findings from 2020 heatwave impacts

- Summer 2020 observed the highest mortality since the introduction of the Heatwave Plan for England in 2004.
- Summer 2020 temperatures were not record breaking, however there were "tropical nights" with temperatures locally remaining above 20C
- 68% of the total heatwave excess mortality occurred during the third episode of heat (5-15th August 2020)
- The identification of place and cause of deaths permit targeted public health intervention, particularly for those unable to adapt their own behaviours or indoor environments

Acknowledgements

Emer OConnell Ross Thompson Katya Brooks Alice Munro Epi and data teams at Public Health England

Get in touch: <u>Owen.Landeg@phe.gov.uk</u>