

# South African experiences with wastewater based epidemiology for SARS-CoV-2

Kerrigan McCarthy, Said Rachida, Nkosenhle Ndlovu, Chinwe Iwu-Jaja, Mukhlid Yousif

For the

SOUTH AFRICAN COLLABORATIVE COVID-19 ENVIRONMENTAL SURVEILLANCE SYSTEM (SACCESS)



BILL& MELINDA GATES foundation





• Acknowledgements

BILL& MELINDA

GATES foundation

- NICD team
- Funders

NATIONAL INSTITUTE FOR COMMUNICABLE DISEASES Division of the National Health Laboratory Service

COMMISSION

**WATER** RESEARCH

SACHESS





**Division of the National Health Laboratory Service** 

MRC

WATERLAB

CSIR

advancinglif





### South African experiences with wastewaterbased epidemiology for SARS-CoV-2


- The beginnings of the SACCESS network from polio environmental surveillance to SARS-CoV-2
- 2. SARS-CoV-2 quantitative and sequencing results in wastewater results
- 3. Sequencing SARS-CoV-2 in wastewater successes
- 4. Challenges for wastewater based epidemiology
- 5. What is the future of wastewater based epidemiology in South Africa?



### The beginnings – from polio to SARS-CoV-2 environmental surveillance

- WHO recommends environmental surveillance for polio to
  - Monitoring enteric virus circulation
  - Detecting wild-type poliovirus
  - Monitoring circulating vaccine-derived poliovirus
- The NICD is a WHO Polio Collaborating Centre and was appointed as a regional reference laboratory prior to 2010
- NICD Centre for Vaccines and Immunology commenced with polio environmental surveillance in 2018, in line with WHO suggestions.
- These data inform RSA on presence of
  - wild polio virus (last detected in clinical cases in 1989),
  - sabin-like virus (oral polio vaccine) and
  - non-polio enterovirus


in the national sewer system and hence in patients





# The beginnings – from polio to SARS-CoV-2 environmental surveillance

- Successes of polio ES in RSA
  - Regular sampling from 18 sites in all Metros across RSA
  - Detection of Sabin strain
  - Detection of Sabin-like virus with 7 mutations
  - No cVDPV (despite 2 clinical cases of immunodeficcient VDPV detected in 2017 and 2019)



1	Not scheduled 6 Sa		Sabin-Like	11	WPV1+cVDPV2	16	NEV + NPEV			
2	Pending	7	NPEV + Sabin-Like	12	Sent for sequencing	17	NEV + Sabin-Like			
3	Negative	8	cVDPV2	13	Scheduled but not collected	18 🔢	Sabin			
4	NEV	9	WPV1	14	Sabin 2	19	Sabin + NPEV			
5	NPEV	10	WPV3	15 🔳	Sabin-Like + NPEV + NEV					



### The beginnings – from polio to SARS-CoV-2 environmental surveillance

- Emerging interest in use of SARS-CoV-2 in wastewater to monitor epidemiological patterns as early as April/May 2020
- First published results appeared in August 2020 from a number of countries including Australia, Italy, USA
- Melinda Suchard from NICD Centre for Vaccines and Immunology initiated SARS-CoV-2 testing using polio wastewater samples





....

### The beginnings – from polio to SARS-CoV-2 environmental surveillance

The SACCESS network comprises 8 laboratories which test **87** wastewater treatment plants every week across South Africa:

Free State: 9 Eastern Cape: 10 Gauteng: 40 Mpumalanga: 3 Northern Cape: 2 Kwazulu-Natal: 12 Western Cape: 5 Limpopo: 2 North West: 3

The network is funded by the NICD and the Water Research Commission (WRC)

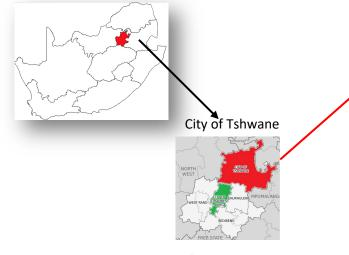






### Current trends in SARS-CoV-2 levels and variants present across Gauteng

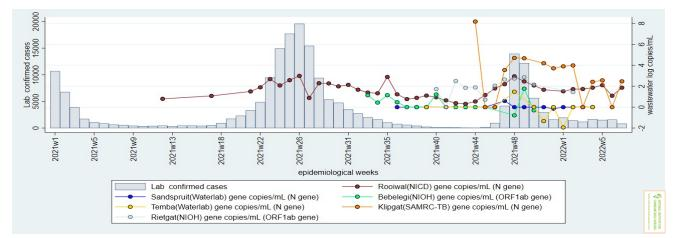
South Africa Gauteng Province



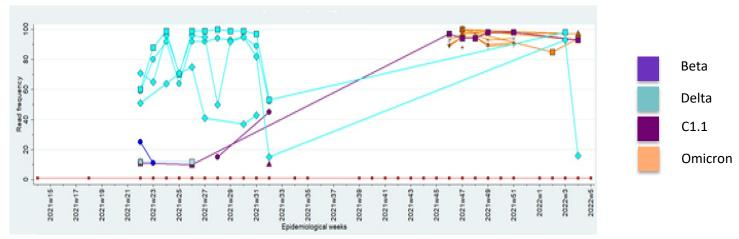
City of Johannesburg

### City of Tshwane, Gauteng Province

Levels of SARS-CoV-2 present in wastewater from wastewater plants, City of Tshwane



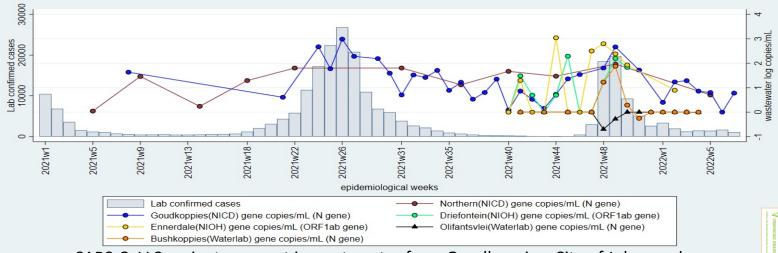
#### SARS-CoV-2 variants present in wastewater from Daspoort, City of Tshwane



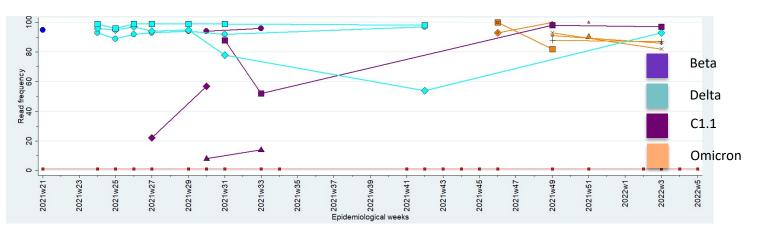


### Gauteng wastewater treatment plants

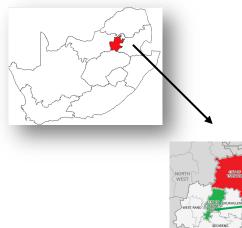
Levels of SARS-CoV-2 present in wastewater from wastewater plants, City of Johannesburg



SARS-CoV-2 variants present in wastewater from Goudkoppies, City of Johannesburg



 Current trends in SARS-CoV-2 levels across Gauteng
South Africa Gauteng Province

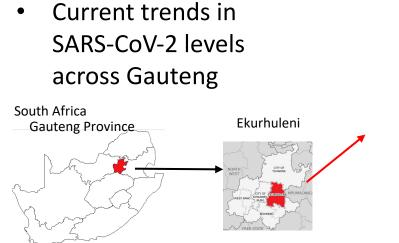


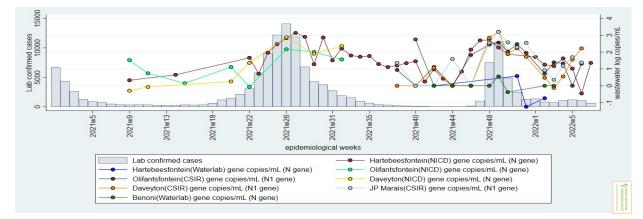
City of Johannesburg



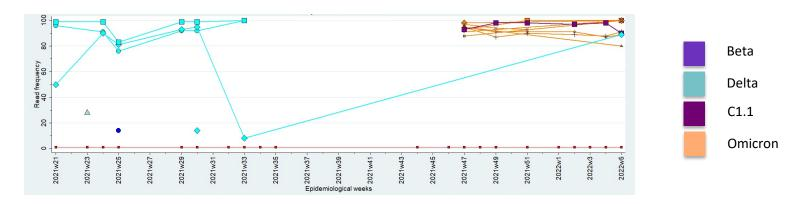
### Gauteng wastewater treatment plants

Levels of SARS-CoV-2 present in wastewater from wastewater plants, City of Ekurhuleni





SARS-CoV-2 variants present in wastewater from Hartbeesfontein, City of Ekurhuleni

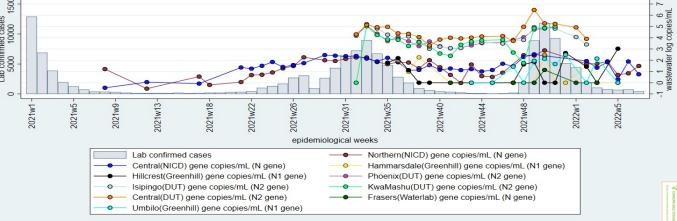


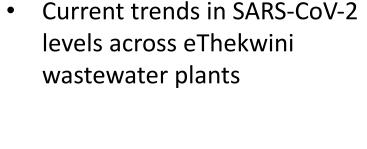


### Ethekwini wastewater treatment plants

Levels of SARS-CoV-2 present in wastewater from wastewater plants, eThekwini

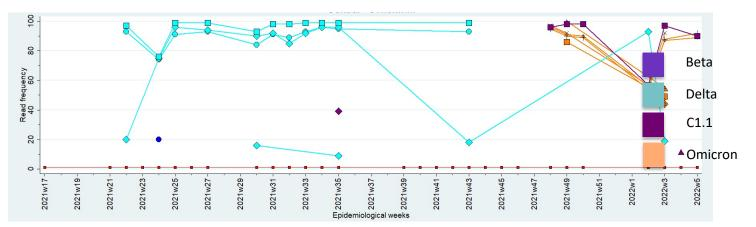
15000 10000 1 ab confir 5000 2021w5 2022w5 2021 00 0 epidemiological weeks Lab confirmed cases Northern(NICD) gene copies/mL (N gene) ----- Central(NICD) gene copies/mL (N gene) Hammarsdale(Greenhill) gene copies/mL (N1 gene) Hillcrest(Greenhill) gene copies/mL (N1 gene) Phoenix(DUT) gene copies/mL (N2 gene) 0 Isipingo(DUT) gene copies/mL (N2 gene) KwaMashu(DUT) gene copies/mL (N2 gene) Central(DUT) gene copies/mL (N2 gene) Frasers(Waterlab) gene copies/mL (N gene) Umbilo(Greenhill) gene copies/mL (N1 gene)







#### SARS-CoV-2 variants present in wastewater from Central WWTP, eThekwini

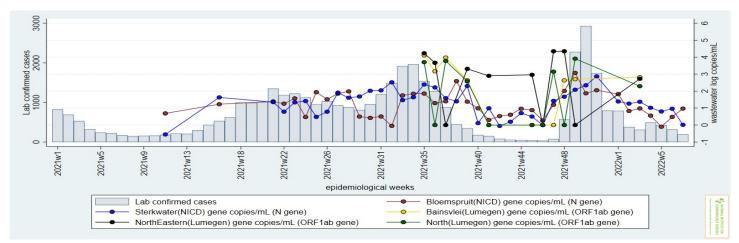


#### South Africa

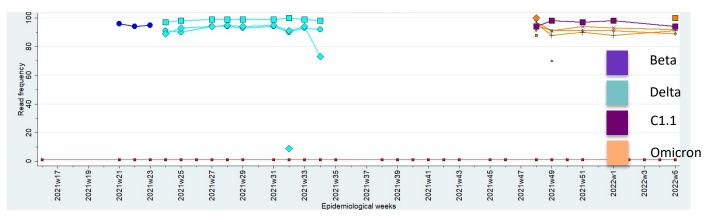


### Mangaung waste water treatment plants

Levels of SARS-CoV-2 present in wastewater from wastewater plants, Mangaung



#### SARS-CoV-2 variants present in wastewater from Bloemspruit WWTP, Mangaung



 Current trends in SARS-CoV-2 levels across Mangaung wastewater plants

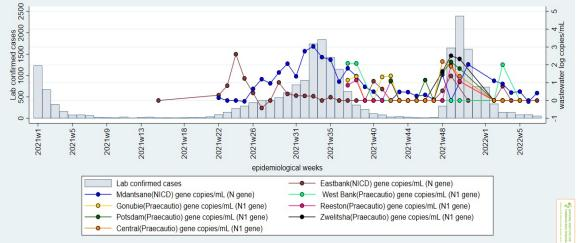


Mangaung

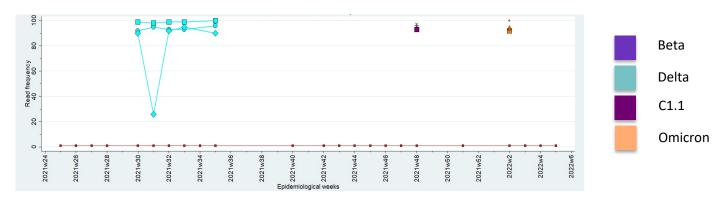


### Eastern Cape wastewater treatment plants

Levels of SARS-CoV-2 present in wastewater from wastewater plants, Mangaung



#### SARS-CoV-2 variants present in wastewater from Bloemspruit WWTP, Mangaung



 Current trends in SARS-CoV-2 levels across NMMB wastewater plants

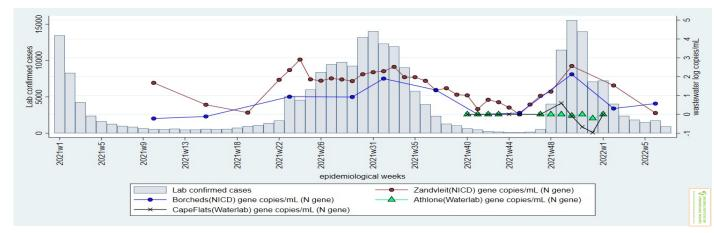




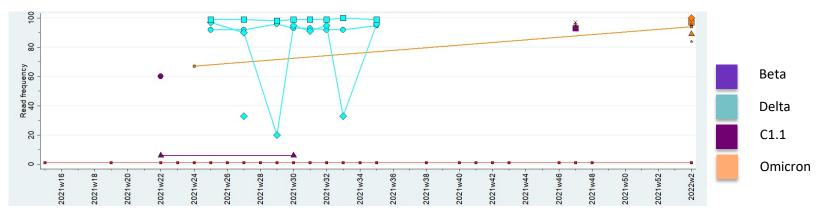
 Current trends in SARS-CoV-2 levels across City of Cape Town wastewater plants

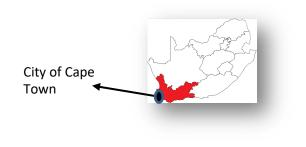
### City of Cape Town wastewater treatment plants

Levels of SARS-CoV-2 present in wastewater from wastewater plants, Mangaung



#### SARS-CoV-2 variants present in wastewater from Bloemspruit WWTP, Mangaung





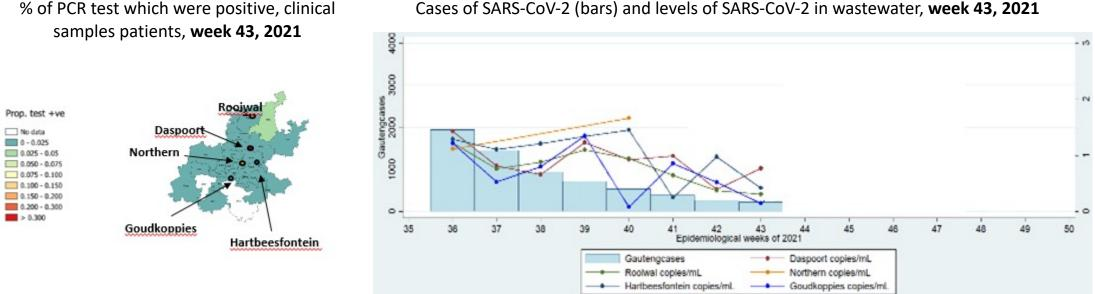


- Convincing public health managers that wastewater is a useful surveillance tool
  - Good correlations between cases and admissions with SARS-CoV-2 levels in wastewater

		-				i.	-			-		-			
	Cases vs wastewater levels					Admissions vs wastewater levels					In hospital deaths vs wastewater levels				
Wastewater plants	Correlation co-	p-value	Regression	p-value	R squared	Correlati	p-value	Regression	p-value	R squared	Correlati	p-value	Regressio	p-value	R squared (co-
	efficient		coefficient		(Coeeficient of	on co-		co-efficient		(Coeeficient of	on co-		n co-		efficient of
	(Spearman's)				determination)	efficient				determination)	efficient		efficient		determination)
						(Spearm					(Spearm				89 
						an's)					an's)				
Goudkoppies	0.7489	0.0001	8488.301	0.0001	0.5815	0.7519	0.0001	849.1814	0.0000	0.6134	0.7684	0.0001	195.6434	0.0001	0.5979
Northern	0.3095	0.4556	1381.574	0.2383	0.2222	0.3333	0.4198	100.8705	0.5783	0.0544	0.2515	0.5479	24.52558	0.6213	0.0432
Goudkoppies + Northern															
Rooiwal	0.7513	0.0000	4815.663	0.0020	0.3595	0.7200	0.0001	463.8325	0.0011	0.3900	0.6690	0.0004	98.40376	0.0042	0.3169
Daspoort	0.8948	0.0000	5492.838	0.0000	0.6424	0.8948	0.0000	554.2203	0.0000	0.7585	0.8434	0.8434	114.3431	0.0000	0.5962
Olifantsfontein	0.4762	0.2329	3114.056	0.1546	0.3064	0.6190	0.1017	371.1455	0.0827	0.4190	0.7306	0.0396	128.4205	0.0372	0.5424
Vlakplaats	0.7061	0.0033	3078.111	0.0658	0.4059	0.7312	0.0020	433.1515	0.0106	0.4059	0.7563	0.0011	135.0431	0.0050	0.4666
Daveyton	0.8929	0.0068	2882.361	0.0532	0.5594	0.8571	0.0137	315.0192	0.0233	0.6756	0.9286	0.0025	94.7016	0.0295	0.6455
Hartebeesfontein	0.7075	0.0002	3723.197	0.0002	0.4800	0.7131	0.0001	432.6562	0.0001	0.5474	0.7734	0.0000	133.0977	0.0000	0.6022



- Convincing public health managers that wastewater is a useful surveillance tool
  - Many epidemiologists were sceptical about the value of wastewater
  - Early in the 4<sup>th</sup> wave, we started picking up increases in levels in Tshwane plants



Cases of SARS-CoV-2 (bars) and levels of SARS-CoV-2 in wastewater, week 43, 2021

Wastewater levels (lines) at selected treatment plants, by total Gauteng cases, epi weeks 36-47,



Rooiwa

Daspoor

Northern

Goudkoppies

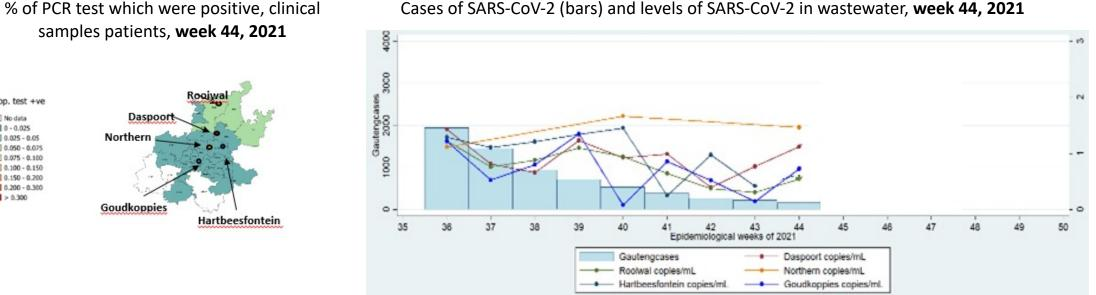
Prop. test +ve

0.025 - 0.05 0.050 - 0.075

0.075 - 0.10 0.100 - 0.150 0.150 - 0.200 0.200 - 0.300 > 0.300

No data 0 - 0.025

- Convincing public health managers that wastewater is a useful surveillance tool
  - Many epidemiologists were sceptical about the value of wastewater
  - Early in the 4<sup>th</sup> wave, we started picking up increases in levels in Tshwane plants

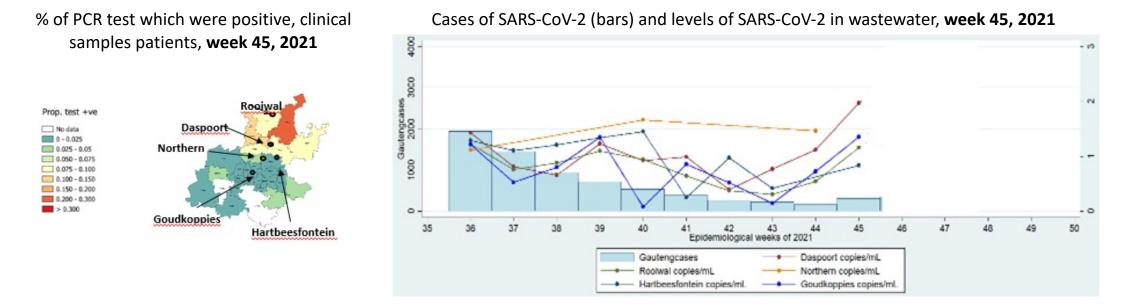


Cases of SARS-CoV-2 (bars) and levels of SARS-CoV-2 in wastewater, week 44, 2021

Wastewater levels (lines) at selected treatment plants, by total Gauteng cases, epi weeks 36-47,



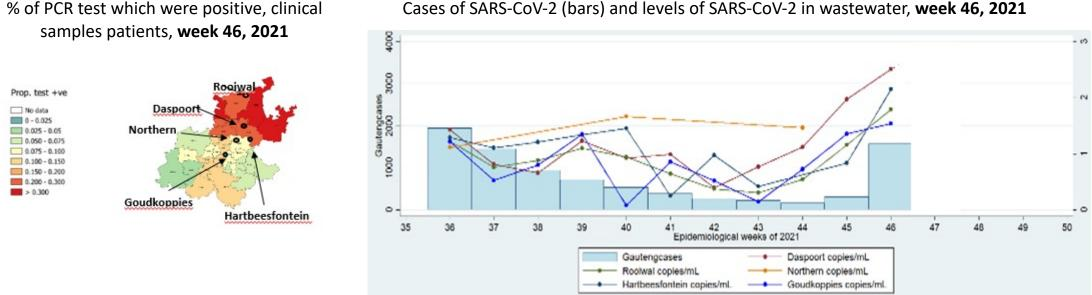
- Convincing public health managers that wastewater is a useful surveillance tool
  - Many epidemiologists were sceptical about the value of wastewater
  - Early in the 4<sup>th</sup> wave, we started picking up increases in levels in Tshwane plants



Wastewater levels (lines) at selected treatment plants, by total Gauteng cases, epi weeks 36-47,



- Convincing public health managers that wastewater is a useful surveillance tool
  - Many epidemiologists were sceptical about the value of wastewater
  - Early in the 4<sup>th</sup> wave, we started picking up increases in levels in Tshwane plants

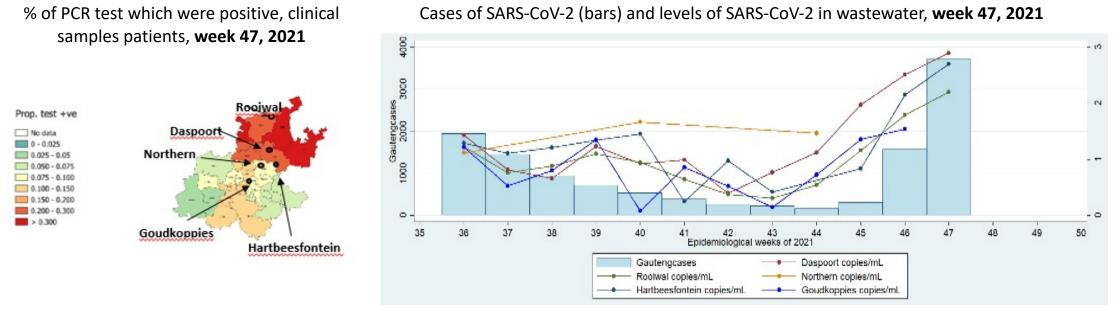


Cases of SARS-CoV-2 (bars) and levels of SARS-CoV-2 in wastewater, week 46, 2021

Wastewater levels (lines) at selected treatment plants, by total Gauteng cases, epi weeks 36-47,



- Convincing public health managers that wastewater is a useful surveillance tool
  - Many epidemiologists were sceptical about the value of wastewater
  - Early in the 4<sup>th</sup> wave, we started picking up increases in levels in Tshwane plants



Wastewater levels (lines) at selected treatment plants, by total Gauteng cases, epi weeks 36-47,

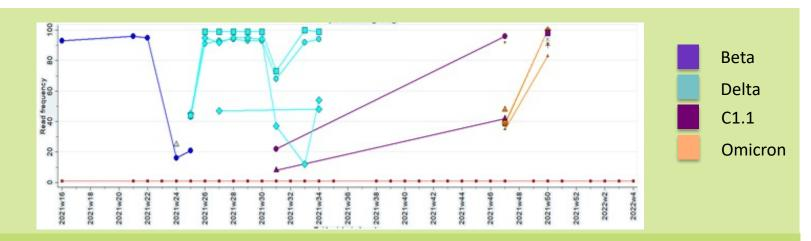
# Sequencing SARS-CoV-2 in wastewater – successes

• • • •

- Convincing public health managers that wastewater is a useful surveillance tool
- Wastewater sequence findings correspond with clinical SARS-CoV-2 sequences both by time and location

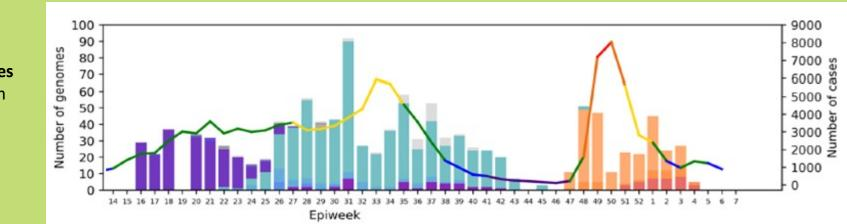
.

SNP mutations corresponding with specific variants identified in wastewater samples



 Read frequency of SNPs corresponds with proportion of isolates in population

SARS-CoV-2 variants from clinical isolates obtained from Free State province (n=c.1300)




# Challenges for wastewater based epidemiology

- Quantification
  - Methodology
    - Standardising methods
    - Eliminating variation where possible (e.g. due to rainfall)
    - Turn-around-time
  - Interpretation of results
    - When is an increase something to worry about?
  - Utilisation and confidence in results
    - Getting policy makers to use results
  - Uptake of results by public
    - Getting the public to trust and use results



# Challenges for wastewater based epidemiology

- Quantification
  - Methodology
    - Standardising methods
    - Eliminating variation where possible (e.g. due to rainfall)
    - Turn-around-time
  - Interpretation of results
    - When is an increase something to worry about?
  - Utilisation and confidence in results
    - Getting policy makers to use results
  - Uptake of results by public
    - Getting the public to trust and use results



- Genomics
  - Methodology
    - Reliable amplification of RNA, especially when SARS-Cov-2 is present at low levels
    - Methods only work for known VOC/variants identified by clinical samples
      - Need to develop methods to detect signals when new variants are present
    - Turn around time

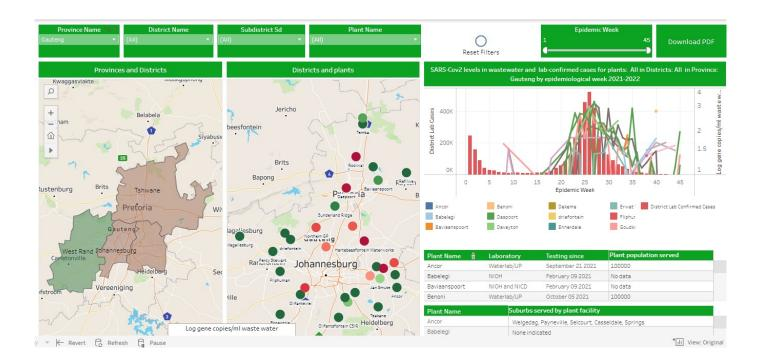


# What is the future of wastewater based epidemiology in South Africa?



### FOCUS AREAS for 2022

- Strengthening communication tools
- Advocating public and policy-maker use of data
- Formulating interpretive thresholds and models
- Strengthening interpretation of results in relation to population health of persons contributing to sewer network
- Widening scope of network to include other communicable diseases
  - Hepatitis A, measles, influenza, tuberculosis, antimicrobial resistance



#### Soon to come – wastewater dashboard



# **THANK YOU**



Weekly wastewater surveillance reports are published on the NICD website.

https://www.nicd.ac.za/dise ases-a-z-index/diseaseindex-covid-19/surveillance-reports/

