

The Rise of African National Public Health Institutes Lessons Learned from Stakeholder Involvement

Dr NT Mayet Deputy Director National Institute for Communicable Disease email: nataliem@nicd.ac.za



Division of the National Health Laboratory Service

Complexity is...

- Complexity comes from the Latin word *Complexus*:
- Com means *together*
- Plectere to wave or brand
- How things are connected with each other and how these interactions work together

Source: Stumberg J. P., Martin, C (2013). Handbook of Systems and complexity in health. New York: Springer

Four institutional logic shifts required

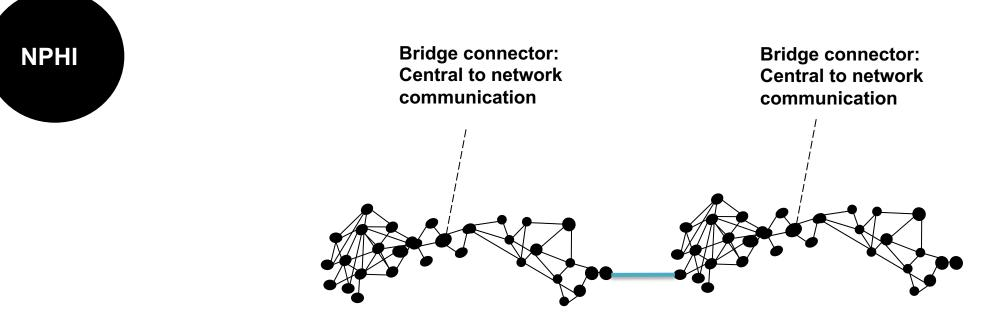
- 1. Increasing external focus
- 2. Moving to greater openness
- 3. Focusing on enabling interactions and
- 4. Adopting interaction-centric metrics

As mature incumbent organizations adopt these strategies, there may be tensions and multiple conflicting institutional logics

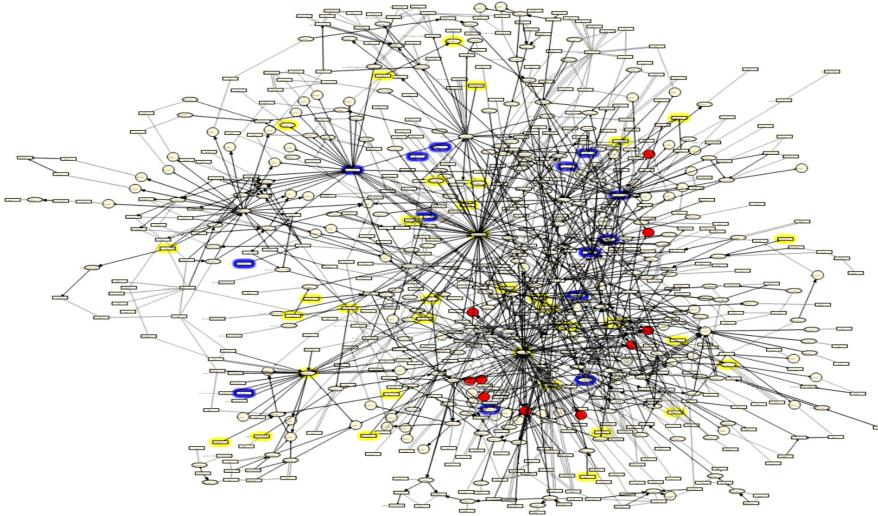
Altman, E,J.,&M.L(2017).Platforms, Open/User Innovation and Ecosystems: A Strategic Leadership Perspective. Entrepreneurship, Innovation, and Platforms in Strategic Management, Volume37,177-207

National Public Health Institutions as bridge connectors

Central position offers opportunity to tap into many different audiences



Matrix of networks

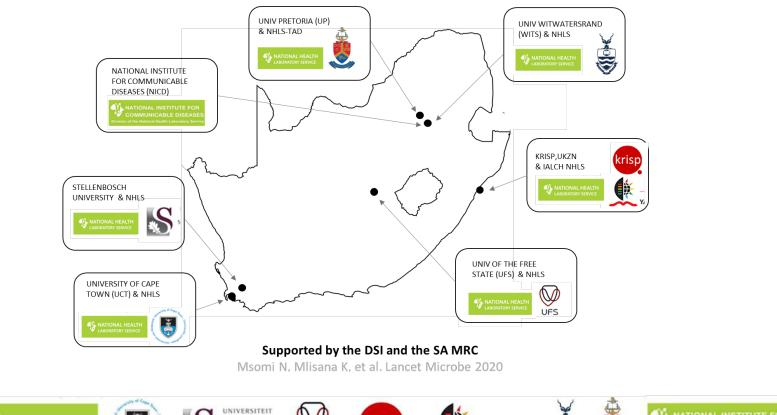


Trust relationships



Network for Genomic Surveillance South Africa (NGS-SA)

SARS-CoV-2 Sequencing Update 22 October 2021






Prepared by the National Institute for Communicable Diseases (NICD) of the National Health Laboratory (NHLS) on behalf of the Network for Genomics Surveillance in South Africa (NGS-SA)



YUNIBESITHI YA PRETORIA



UNIVERSITY

NATIONAL HEALTH LABORATORY SERVICE

YAKWAZULU-NATALI

University of Cape Town, NHLS & WCG

NATIONAL HEALTH LABORATORY SERVICE



Mary-Anne Davies

Hannah Hussey

Andrew Boulle

Theuns Jacobs

Erna Morden

Masudah Paleker

wellcome centre infectious diseases research in africa

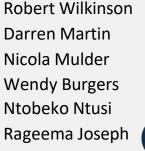
WCG-UCT

NHLS-UCT Carolyn Williamson Nei-yuan Hsiao Diana Hardie **Kruger Marais** Stephen Korsman Ziyaad Valley-Omar



UCT, IDM and CIDRI-Africa

Deelan Doolabh Arash Iranzadeh Lynn Tyers Innocent Mudau Nokuzola Mbhele Fezokuhle Khumalo Thabang Serakge Bruna Galvão Arghavan Alisoltani (U. California)



Linda Boloko

Sean Wasserman



AA

EDCTP



science & innovation

Department

Science and Innovation REPUBLIC OF SOUTH AFRICA

University of the **Free State**



UFS

Dominique Goedhals Armand Bester Martin Myaga Peter Mwangi **Emmanuel Ogunbayo** Milton Mogotsi Makgotso Maotoana Lutfiyya Mohamed

NATIONAL HEALTH LABORATORY SERVICE

NHLS Division of Virology Sabeehah Vawda Felicity Burt Thokozani Mkhize Diagnostic laboratory staff



NATIONAL INSTITUTE FOR COMMUNICABLE DISEASES Division of the National Health Laboratory Service



MPATH

LABORATORIES

PathCare

Vermaak

africa

aboratorie

FIOCRUZ

Koeleka Mlisana
Zinhle Makatini
Eugene Elliot
Florette K. Treurnicht
Kathleen Subramoney
Oluwakemi Laguda-Akingba
Shareef Abrahams
Greta Hoyland
Gloria Selabe
Elias Bereda

NHLS

Jeannette Wadula

Hyrax Biosciences Simon Travers

Cape Town HVTN Laboratory Erica Anderson-Nissen Anneta Naidoo

Ndlovu Research Hugo Tempelman CJ Umunnakwe

Lancet Allison J. Glass

Ampath Terry Marshall Cindy van Deventer Eddie Silberbauer

Pathcare Vermaak Andries Dreyer Howard Newman Riaan Writes Marianne Wolfaardt Warren Lowman

Bridge-the-Gap Raymond Rott

Cytespace Africa Laboratories Christa Viljoen

ARC-OVI Lia Rotherham CAPRISA Salim Abdool Karim Nigel Garret

UKZN - Big Data Francesco Pettruccione Ilya Sinayskiy

University of Oxford José Lourenço

FioCruz, Brazil Vagner Fonseca Marta Giovanetti Luiz Carlos Junior Alcantara Africa CDC John Nkengasong Sofonias Tessema

Netcare: Richard Friedland Craig Murphy Caroline Maslo Liza Sitharam

DSI Glaudina Loots

SA MRC Glenda Gray













Additional support and collaborators

Figure 4: Projected cases and inpatient bed need and use at the national level. The red crosses in the bottom right-hand panel represents 80% of the excess deaths found in the SAMRC analysis

South African Modelling Consortium



South African COVID-19 Modelling Consortium

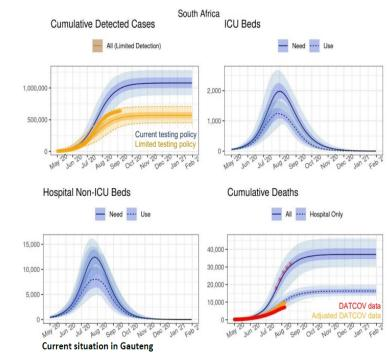
National COVID Epi Model - Updated on 01 June 2022

About the SACMC

About the NCEM NCEM v1.0 (Provincial Model)

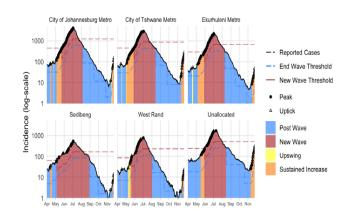
About the SACMC

The South African COVID-19 Modelling Consortium (SACMC) is a group of researchers from academic, non-profit, and government institutions across South Africa. The group is coordinated by the National Institute for Communicable Diseases, on behalf of the National Department of Health. The mandate of the group is to provide, assess, and validate model projections to be used for planning purposes by the Government of South Africa.



 Sustained and rapid increases in incidence in all districts in Gauteng SARS-CoV-2 incidence is increasing incredibly rapidly in all districts in Gauteng. All districts

are in a period of sustained increase.



Our stakeholders communication tools



DATA 2 POLICY BRIEFS

Way forward

1. Involvement of communities Event Based Surveillance – marginalized

- 2. Leverage off each others network platforms
- 3. Digitised socialism power of the collective
- 4. Convener capital
- 5. Involvement of teams NPHI's
- 6. Think global, act local

Acknowledgement & Thank you

Thank you to the network matrix

IANPHI **IANPHI** Africa Africa CDC and Prevention WHO **US CDC and Prevention Technical teams** TEPHINET **AFENET Donors** Funders Partners Team at NICD Those we serve